origin

DOORS AND WINDOWS

AFFIXIWINDOWS The Origin Bi-fold Door

Introducing the Origin Bi-fold Door...

The Origin Home is a collection of the finest quality products, designed and manufactured in Great Britain by Origin.

A fundamental part of this is the Origin Door – the beautifully crafted and expertly executed door system which is made from a premium grade aluminium.

Available as a bi-fold, a corner set, a traditional French door and a single, the Origin Door is one of the most timeless and sought after renovation solutions. In addition to being visually stunning, because of its bespoke nature, it offers complete versatility, ensuring it meets your functional, as well as stylistic requirements. Complementing any property – whether it be a new or existing build, an extension, or even a period styled cottage – the Origin Door is guaranteed to change the way a home is interacted with, enabling it to be enjoyed like never before, wherever you may be.


To some, a door is merely an entranceway to access a new area or room. But for Origin and tens of thousands of homes internationally, it's so much more. It's a transformation not only to the aesthetics of a home, but to a way of life. A lifestyle that unites surroundings and families alike.

The Origin Bi-fold Door holds the key to longer summer days, warmer winter evenings and an all year round uninterrupted widescreen view of your world.



Poetry in motion...







Free Glide System

The flawless operation of the Origin Bi-fold Door is a thing of wonder.

The secret behind this effortless, smooth motion can be found in the bottom section of every door. An intelligently engineered short wheelbase carriage assembly with four wheels, manufactured from a high grade acetal, guides the doors along the track seamlessly, enabling them to open and close with ease.

The slim line carriage has been designed to ensure a quiet and efficient operation, meaning that with a gentle push, a whole new living space is revealed.

It's quality that can be seen, felt and admired.

Inspired by colour...







Make it everything you've always wanted, make it yours.

With over 150 different RAL shades to choose from, you can be sure to find a colour that suits your style, no matter how subtle or outrageous it may be.

Ranging from bright primary shades through to candy pastels and deeper earthy tones, the extensive colour palette is guaranteed to offer inspiration to homeowners and interior designers alike.

Additionally, with a dual colour option available, it means that the exterior colour can complement the building style while the interior frame can blend in with or contrast your internal colour scheme. Many of our RAL colours come with the option of offering a matt, satin or gloss finish.

Should you decide on one of our popular colour ranges, then these are available on a never seen before lead time...

Your doors when you want them.

Origin's 'Your Lead Time, Not Ours' delivery promise means that the door's delivery date can be specified at the point of ordering, so the manufacturing schedule is controlled by your requirements.

Whether it's for a day, a week or a month's time, Origin can deliver.

The popular colours span from Hipca White to Jet Black and cover all the metallic shades in between, and also include our authentic woodgrain finishes as well as selected dual colours.

The frames of an Origin Bi-fold Door are finished with a durable, high grade powder coating. Resistant to scratches and colour fading, the doors are guaranteed to look pristine for decades to come.

Read more about the flawless finish in our Popular Colours brochure.

The Origin Bi-fold Door is available on a 24 hour lead time.

View page 9 for our popular colour range.







Bespoke to you...

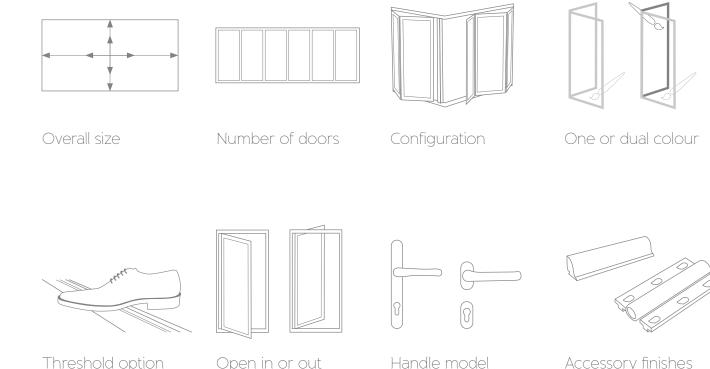
With Origin, the only limit is your imagination.

Your home, your doors – with all the little details just as you want them. As with everything Origin, all of our products are bespoke and custom to you, and the Bi-fold Door is no exception.

Ranging from one through to ten door sets, and with door leaves as narrow as 400mm, as wide as 1200mm and as tall as 3000mm, there is a configuration available guaranteed to match your requirements. No matter which setup you choose, you can be assured

that the slim sightlines will create a sophisticated and timeless feel, helping maximise the flow of natural light into your home.

Choose your overall size, amount of doors, configuration, internal and external colour, your preferred threshold option, whether you want the doors to open in or open out, handle style and hardware colour, then let us create the architectural dream that is the Origin Bi-fold Door.



Open in or out

Handle model

Popular colours...



Dual Colour:						
9910G (Hipca	White)	in,	7016M	(Anthracite	Grey)	out

Colours shown here may not be 100% representative. Visit your local showroom or contact Origin directly for physical samples.

and the second	and the second second second
A. Graphite Grey	
and a second	NI.
B. Black	
C. Light Grey	
D. White	
E. Light Oak	
10//11/ Lindson for the formation of the	a second and a second
F. Bronze	
从自己行行性性的 以降低的最高端。	
G. Chestnut Brown	
Door Colour	Recommended Q-Lon Colour

A.	7015M, 7016M and 9007M	Graphite Grey
Β.	9005M and 7021M	Black
C.	9006M	Light Grey
D.	9910G	White
E.	Natural Oak and Golden Oak	Light Oak
F.	Walnut	Bronze
G.	Mahogany	Chestnut Brown



Handled with care...

The handles of an Origin Door are the perfect finishing touch to the exquisitely designed system.

Choose from a selection of elegant handle styles and rest assured that they have been designed and manufactured with the same care and dedication as every other component.

In addition to striking the optimum balance between superior strength and sleek design, our handles are exhaustively cycle tested to ensure they mirror the flawless functionality of the doors and stand the test of time.

Certain handle models can also be colour coordinated in any RAL colour.

Premium stainless steel range

lever chrome

(YSHLL-PC)





lever white

(YSHLL-WH)



Security handle Security handle lever black lever gold (YSHLL-BL)

(YSHLL-PG)



Hardware, components & accessories...





Little things that mean a lot

We've left nothing to chance in the creation and manufacture of the Origin Bi-fold Door. Every detail has been scrutinised, every process meticulously tested and every component designed to ensure all elements perform to a harmonious perfection.

As Origin exclusively design and manufacture the award winning products at our Buckinghamshire based factory, it means that everything is centrally controlled, from sourcing right through to delivery.

In fact, Origin design and manufacture the components

that make up the Origin Bi-fold Door, ensuring that true innovation has been engineered at every level, because for us, having components that are specifically designed for purpose ensures a better performance, rather than a one size fits all, off-the-shelf solution.

Take the gearbox for example - it may be small, but don't underestimate its contribution, power or importance. It's responsible for operating the shoot bolts and locking the doors in place. Its new lightweight structure has been meticulously tested to the extremities without any compromise on performance or security.





Life with no boundaries...

The slim sightlines and expanse of space offered by the Origin Bi-fold Door can transform a home, removing the barrier between inside and out. The bespoke nature of every Origin Door means that you can reduce that barrier further through a choice of thresholds.

Weathered and non-weathered options are available, so you can pick the right option for your home depending on where the doors are going and how exposed to the elements they will be.

Non-weathered options offer a level floor finish and create a seamless transition between inside and out. Non-weathered options are largely recommended for internal usage.

With our cleverly engineered weathered option, the track can be recessed and sunk into the floor, leaving a minimal step into your new space. This threshold type ensures a home is kept watertight and weather protected.


Weathered and nonweathered thresholds are available.



Weathered threshold.



Non-weathered threshold.





Keeping the family safe...

Nothing is more important than safety and reliability in a home, which is why the Origin Door incorporates features that all of the family can benefit from.

The doors boast finger safe gaskets to prevent little fingers getting trapped when the doors are closing; magnetic catches that temporarily hold the doors in place whilst being operated, and threshold options which minimise boundaries, creating a seamless link between the inside and outside, both of which are ideal for wheelchair access.

And because of the stringent quality control Origin have over all elements – aluminium checks, component performance tests and training regimes – it means that stress, worry and concern are replaced with complete peace of mind.



Magnetic catches can help hold the doors in place while you operate them.



Weathered and non-weathered threshold options are both ideal for wheelchair access.

Mid-rail option...

2

Helping further broaden your design possibilities, Origin offer the option of having a mid-rail pre-installed.

Paying tribute to an almost lost notion of a traditional singular back door, the mid-rail offers more privacy than a conventional door, and can be specified on any style whether it be for the bi-fold, corner, French or single door sets.

Elegantly executed, the mid-rail is fixed horizontally and is available in two options – one being a 60:40 split, and the other a 50:50 split.

Door Colour: 9005M





Our aluminium brings benefits that you can and can't see.

Aluminium...

Style and slim sightlines are nothing without the strength and security that aluminium brings.

Extremely strong yet weighing 67% less than steel, Origin use a premium grade aluminium across all products.

Needless to say, as with all things Origin, the aluminium that we use is far from average. By only using prime billets, it means that our aluminium has not been made up from re-melting scraps, which ensures much better control over the overall formulation, allowing a greater finish to be achieved. Our aluminium brings benefits that you can and can't see.

In terms of those you can't see – aluminium's innate strength makes the doors physically secure, virtually maintenance free, energy efficient and highly durable. It is also resilient to the elements, so the frames won't flex, warp or corrode in varying weather conditions.

Our aluminium is hugely versatile and strong enough to easily accommodate us to manufacture complex door layouts, such as moving corner posts and bay setups, without being too heavy.

Profile Colour: 9007M

And for the benefits you can see – you will only need to feel an Origin Door to understand.

The sightlines of an Origin Bi-fold Door are stunningly slim to ensure a maximised view. The frames are finished with the highest grade powder coating available, ensuring a superior, scratch resistant and smooth surface.

It's the quality, strength and durability that aluminium brings which allows Origin to provide such long guarantees.

Read more about Origin's aluminium in the Popular Colour brochure.







To stand the test of time...

The Origin Bi-fold Door has been engineered to perform and built to last.

Exclusively designed, developed and manufactured by us in our state-of-the-art UK factory, when choosing Origin, you can guarantee yourself of something special.

This, paired with the fact that at each stage of the manufacturing process, each door undergoes rigorous quality testing to ensure that it leaves the Origin factory at a consistently unparalleled standard, makes the Origin Door and its level of quality very rare.

Our in-house research and development team work on a continuous cycle, tirelessly ensuring that each component, manufacturing technique and all features such as security, thermal efficiency and safety are optimised to maintain and excel in putting Origin at the forefront of design and manufacturing excellence.

The likes of our uncompromising quality control, finely tuned components, precision engineering and exceptional craftsmanship all combine to enable Origin to offer a 20 year guarantee for optimum peace of mind.





Origin have developed an outstandingly secure and completely unique 8 point locking system.

Safe and secure...

A home isn't a home without safety.

That's why Origin have developed an outstandingly secure and completely unique 8 point locking system, which conforms to all the latest security standards including Pas 23/24.

Combining a sophisticated style and elegance with the very latest in high performance, the Origin Bi-fold Door is guaranteed to keep a home safe and secure from intruders.

Chamfered 20mm linear bolts offer a smoother operation when engaging the lock, as well as giving maximum compression for increased weather resistance. Add deep throw 25mm security hooks the deepest engagement available on the market today - and the lock delivers the best in both security and weatherproofing.

The weakest point of a locking system is often the cylinder, but for us, there are no weak points. The Origin Bi-fold Door can feature a British Standards accredited high security cylinder/ barrel, proven to protect against snapping, picking, drilling and bumping, offering a proven defence that is second to none.

We have a specifically designed hinge which is engineered to withstand attack and offers little opportunity for even the most determined intruder.

All of this, on top of the innately robust and strong aluminium profile, makes for an ultra-secure system.



Thermal efficiency...

It may not seem that a classic style goes hand in hand with thermal efficiency, but it certainly does with Origin.

Designed specifically to meet the demands of the UK market, the Origin Bi-Fold Door has been engineered to optimise superior weather rating, security and aesthetic appeal. While each of our doors invite natural light in and remove the barriers between the inside and out, they also work to keep a home warm when it's chilly and cool when it's hot.

Origin exceed British Building Regulation requirements for optimum thermal efficiency as they boast a certified U-Value of 1.32.

The Origin Bi-fold Door also makes use of some of the most sophisticated weathertight seals to ensure the elements stay out.

In real terms, this means energy bills will be reduced and your rooms will become usable all year round.



22





Low maintenance...

Origin makes your new life with bi-fold doors possible to enjoy without the worry of time consuming and complicated maintenance.

The very nature of bi-folding doors demands precision driven design and engineering, making timber and uPVC inferior materials for maintaining alignment over the lifetime of the product. With our high grade aluminium, however, expanding and contracting is minimal, so it is guaranteed to offer the right combination of strength and weight to allow for a narrow, more aesthetically pleasing frame which will work flawlessly for decades to come.

Its impeccable powder coated finish removes the need for periodic painting, maintenance and even protects against scratches and colour fading, ensuring that the doors maintain their good looks.



Door types...

Bi-fold Door

The door that started it all.

Origin Bi-fold Doors come in configurations ranging from two to ten door sets, and can create an entirely new living space; all it takes is a gentle push.

Individual doors can be manufactured as narrow as 400mm, as wide as 1200mm and as tall as 3000mm, and the folding and sliding choices are there to help ensure you make the most of your space requirements.

Please see page 26 for a rough indication of sizes and popular configurations.

Corner Sets

Put simply, we know that there are times when conventional door sets just won't do.

No matter the type of build or how unconventional the layout, we can work with you to ensure that you're making the right use of your space with the right door.

Sets of corner bi-fold doors allow for a point of light in a previously shaded corner, and can be manufactured with or without fixed posts for a truly unrestricted panoramic view.



French Door

Traditional style with a modern touch, Origin French Doors are great for areas where space is at a premium, to ensure you get the most from your view.

Hinged to open a full 180 degrees, they can be manufactured to open inwards or outwards to maximise on space, but will only open as far as the brick or wall will allow.

French doors can standalone in apertures ranging in width from 800mm - 2400mm. Alternatively, flags or fixed panels can be added either side to fit into larger openings.



Single Door

Origin offer a single door option, which is manufactured with the same care and attention to detail as the rest of the Origin Home, ensuring a beautifully harmonious look.

Our single door consists of the same slim profile as our bi-folding doors, and are perfect as a side exit or utility door.





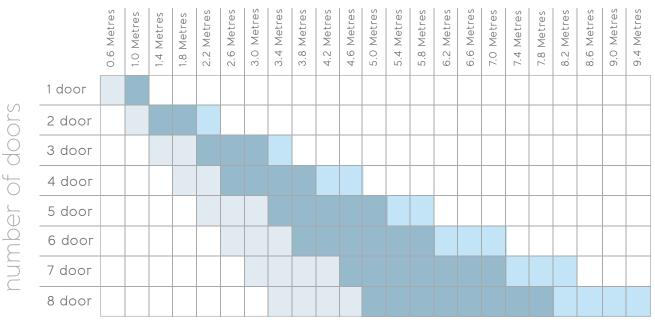
Configurations...

Choosing your Origin Bi-fold Door has never been easier. If you know your rough opening size, find the nearest opening measurement in the table below and scan down the column to view your possible door options.

Alternatively, if you're set on a particular number of

doors and you are designing your opening around them, select your preferred number of doors in the left column and scan across to identify the opening sizes available to you. Remember, every door we make is bespoke and manufactured to your exact sizes and chosen configuration.

approximate opening



*Above sizes are for guidance only and are subject to glass specification.

Key:

Optimum door leaf sizes



leaf sizes

Narrow door leaf sizes

Single Door

Our recommended 2 door configurations:

Our recommended 3 door configuration:



Manufactured in the same high grade aluminium as every other door type, the single door is great for ensuring a matching, complementary style. It can be used for any purpose including side exit, utility or even back door.

2 Door 2+0



Our 2 door sets work for small openings. This door type comes with a mullion and can be specified with a slave locking barrel.



2 Door French Door



The Origin French Door

matches our bi-folding

locking system.

🕣 🛈 20 🗩 🖊

doors perfectly. It comes

with our leading multipoint

3 Door 3+0



We recommend the 3+0 configuration as it allows for all doors to be folded back in the same direction whilst incorporating an everyday access door.

Also	available:	

3 Door 2+1



∋ (1) ① 20 ∰ /

Key



Everyday access door











() 20 **%**



Configurations continued

Our recommended 4 door configuration:

4 Door 3+1



The 3+1 is a favourite because it will give an everyday access door, multipoint lock and no mullion. It also can offer a French Door effect one side, with the additional benefits of bi-folds on the remaining doors.

🕞 (Ì) 20 🎲 🖋

Our recommended 5 door configuration:

5 Door 5+0



This configuration works almost identically to the 3+0 configuration, meaning it comes with an access door, multipoint lock and no mullion.

🗩 (Ī) 20 🗩 🖋



Our recommended 6 door configuration:

6 Door 3+3



Ideal for larger apertures, the 3+3 is one of the most diverse configurations as it can operate as a French door at the centre, have 3 doors opening one way whilst the other 3 remain closed, or they can be opened fully with 3 doors folding each way to offer complete symmetry.

Our recommended 7 door configuration:

7 Door 3+4



This door set will allow you to have an everyday access door, with our multipoint lock. We also recommend this configuration due to its ease of operation.



🕞 (Î) 20 🗩 🖉















Rest assured... with Origin, all of our products are exclusively:

designed, engineered, manufactured, delivered, guaranteed & supported

... in the UK, by us.

Practical information...

Planning Permission

Determining whether or not planning permission is required will largely come down to the project that you have in mind. If you are replacing old patio doors with a new bi-fold door and you're not in a conservation area, it's unlikely that you'll need planning permission.

If, however, the doors are part of a larger project, an extension, conservatory or orangery for example, then planning permission will more than likely be required. Similarly, if you are in a conservation area, it will most definitely be needed.

If you're not sure, check with your local authority to find out if your home is subject to any planning restrictions or conservation policies. In all instances, your chosen partner should be able to guide you through the process.

Trickle Vents

Should it be required, the Origin Bi-fold Door can be specified with discreetly designed trickle vents which are installed through the top track for additional ventilation, ensuring the doors meet and surpass building regulations.

Glass and Glazing

The Origin Door is able to accommodate double (24mm and 28mm) and triple glazed (32mm) units, and allows for all sorts of glass types including annealed, toughened, tinted, or even patterned.

Your selected Origin partner will be able to guide you along this process in selecting the right glass for you.

The Manufacturer

In the fenestration industry, the brand of the product is rarely the company that manufactures it. A major consequence of this method means that quality can vary drastically between one manufacturer and another, and there is therefore no guarantee that the doors produced are to the parent company's specification and quality standards.

This is where Origin are different. Unlike the rest, Origin keep full control of the product from start to finish.







Origin is the UK's leading manufacturer of aluminium architectural solutions.

Now award winning and operating internationally, Origin began in 2001 as a family company dedicated to the design, creation and manufacture of the UK's best quality doors, backed by uncompromising levels of service.

Cousins, Neil Ginger and Victoria Brocklesby, have since worked relentlessly to perfect the design and functionality of bi-folding doors, and to create and maintain the highly respected reputation for quality and service that they have today, while expanding the range to include residential doors, windows and blinds.

As the business has continued to grow and diversify, the foundations of family ethos, pride and ownership in all stages of production firmly remain.





